Counted and Visible: Toolkit

How-to's and Must-do's on the Production and Use of Disaggregated Gender Statistics

Open virtual IAEG-SDG Meeting
"Measuring and communicating SDG
progress around the world"
22 September 2021










Why the Counted and Visible Toolkit?

- CALLS from Member States (e.g., IAEG-SDGs, ISWGHS, CSW)
 - IAEG-SDGs: UNSC50 paper on Data Disaggregation and SDG Indicators: Policy Priorities and Current and Future Disaggregation Plans (for women and girls)
 - ISWGHS: UNSC50 paper on Achieving the Full Potential of HH Surveys (1/3 of SDG indicators)
 - UN Women: Making Every Woman and Girl Count
- OUR COLLECTIVE RESPONSE: Make tools and good practices on gender data disaggregation available and accessible
 - Focus on official statistics
 - Holistic
 - Sustainable
 - "Nothing about us, without us"



Operational Framework

How-to's

Production of disaggregated gender statistics

Assessment of validity of estimates

Mustdo's

Commitment of NSS leadership to LNOB



Prioritization of gender equality indicators

Advocacy and use



How-to's on production of disaggregated gender statistics

13

disaggregated gender-specific **SDG** indicators



1. Bottom wealth quintile



2.2.3 Anemia prevalence



3.1.2 Birth by skilled personnel **3.7.1** Modern contraceptive methods



4. Primary or less years of education



7.1.2 Reliance on clean fuels



8.10.2 Bank account



16.2.3 **Experience sexual** violence



17.8.1 Internet use



5.2.1 Physical, sexual or psychological violence by partner

5.3.1 Married or in a union before age 15 and before age 18

5.6.1 Informed decisions regarding sexual relations, contraceptive use and reproductive health care

5.b.1 Own mobile phone

- Multi-level disaggregation (at least three variables)
- Providing codes in STATA, R, and SPSS



How-to's on production of disaggregated gender statistics

Example indicator: Proportion of women aged 18–49 who married as children

What to do?

Identify dataset, reference population, and level of disaggregation

> **Identify variables of interest** and code them

> > **Generate binary variables** reflecting intersections between groups

> > > **Tabulate variables**

How to do/operationalize it?

Dataset: Demographic Health Survey (DHS), Cameroon, Female dataset **Denominator:** Keep only respondents older than 18 and younger than 49

Levels of disaggregation: Richest, Poorest, Urban, Rural

Variable of interest: Binary variable specifying whether they take their own decisions **Disaggregation variables:**

- Wealth index (v190), coded into binary variables: poorest and richest
- Geographical location (v125) coded into two categories: urban and rural

First level of disaggregation – Urban/Rural: 1) married as children among urban respondents, and 2) married as children among rural respondents

Second level of disaggregation – Poorest/Richest: 1) married as children among poorest, and 2) married as children among richest

Intersection of the two levels of disaggregation: 1.1) married as children among urban and poorest respondents, 1.2) married as children among urban and richest respondents, urban and among richest, 2.1) married as children among rural and poorest respondents, 2.2) married as children among urban and richest respondents.

Tabulate the variable of interests and the binary variables reflecting the disaggregation



How-to's on assessment of validity of estimates

To publish OR not to publish.... That is the question!

A "good" estimate is:

- 1. sufficiently accurate, as measured by the bias.
- 2. sufficiently precise, as measured by the standard error (SE).
- 3. sufficiently reliable, as measured by the coefficient of variation (CV).

What CV is acceptable?

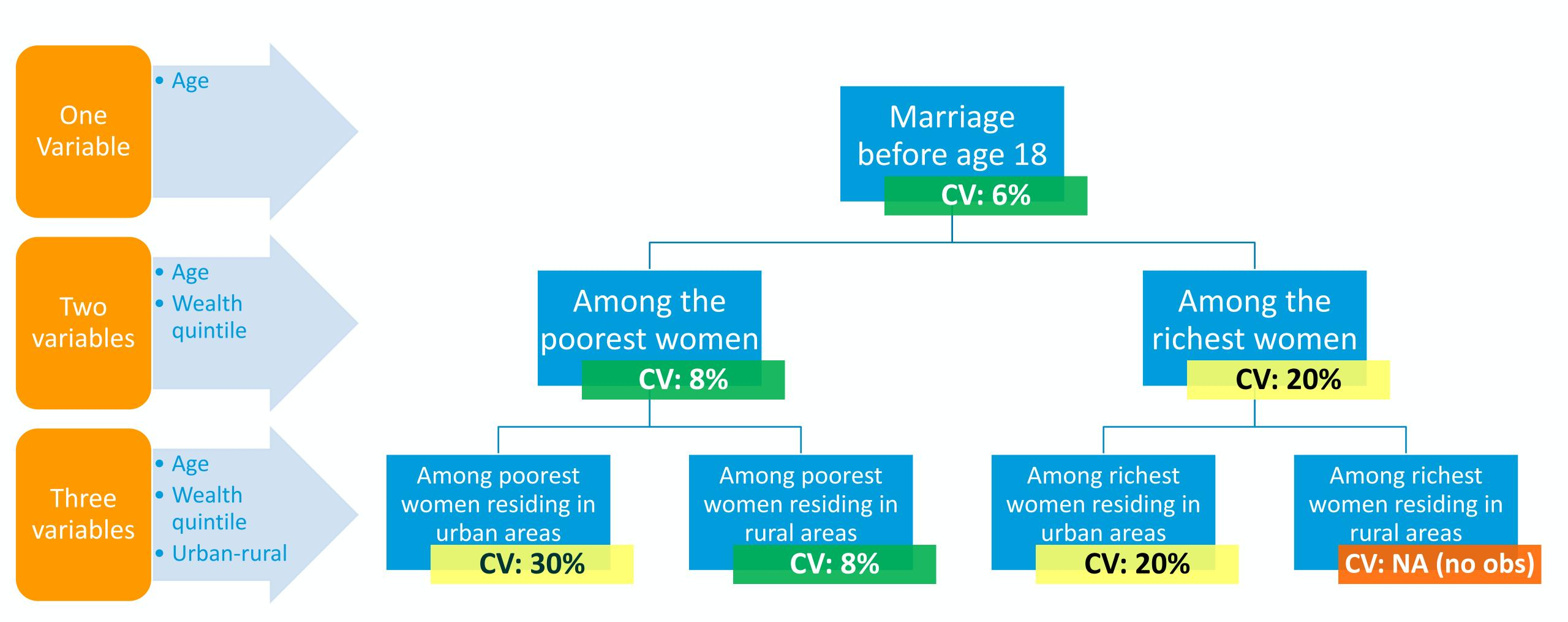
- No internationally agreed standards or recommendations
- CV thresholds vary country to country and in some cases, from surveys to surveys.

Suggested "rule of thumb" of the Counted and Visible toolkit:

VALUE OF CV	SUGGESTED CLASSIFICATION OF ESTIMATES (x)
x ≤ 10%	Highly reliable
10% > x ≥ 20%	Sufficiently reliable
20% > x ≥ 33%	Still acceptable but should be used with caution.
x > 33%	Caveats should be provided in terms of the level of reliability of the estimate.



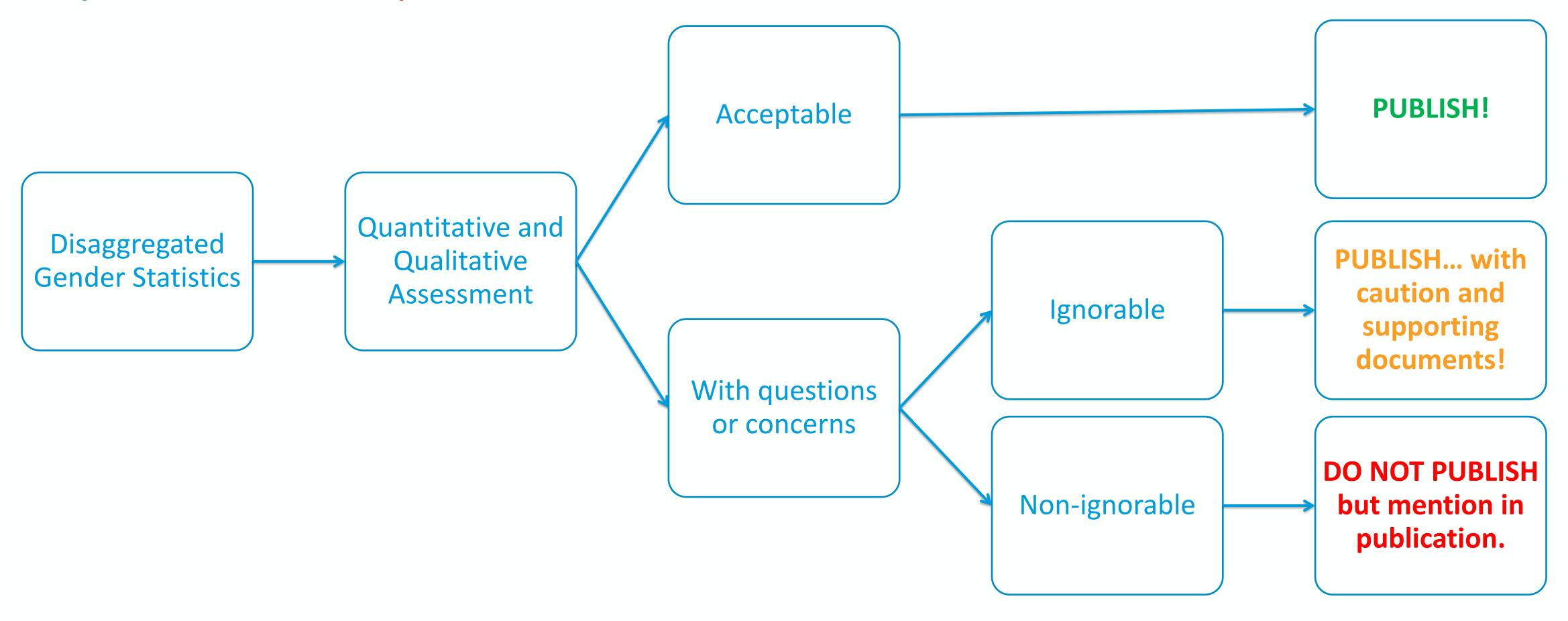
How-to's on assessment of validity of estimates





How-to's on assessment of validity of estimates

To publish OR not to publish?





Must-do's on commitment of NSS leadership to LNOB

Leadership is essential to Leave No One Behind

- Commitment and political will
- Engaging stakeholders
- Stakeholder cooperation
- Coordination of the NSS

Practical tools/mechanisms

Gender statistics focal points in the NSO

Permanent Working Group on Gender Statistics (Inter-ministerial)

Cameroon case

Legislation, statistical, policies

Multi-year programme with funding (700K usd from gov't funds)



Must-do's on prioritization of gender equality indicators

Which indicators must be disaggregated and by which dimensions

- Clearly specify key gender indicator requirements
- Guide the development needs
- Guide development partners on areas of support
- Assist in meeting the country's global and reporting requirements

Tools and mechanisms: Uganda case

National priority GE indicators

- Developed in 2016
- Updated in 2019

Disaggregated gender statistics in the VNR

- Produced 11 in 2016
- Produced 28 in 2020

Increase of 150%!



Must-do's on advocacy and use

- Process should be user-oriented rather than productoriented
- Targeted dissemination and communication

Colombia case: Women and Men: Gender Gaps in Colombia 2020

- Role of partnerships
 - with government stakeholders, media, UN Women and other development partners
- Sustained and institutionalized efforts
 - Annual publication
 - Subnational gender data production





Must-do's on advocacy and use



PROGRESS ON THE SUSTAINABLE **DEVELOPMENT GOALS:** THE GENDER SNAPSHOT 2021

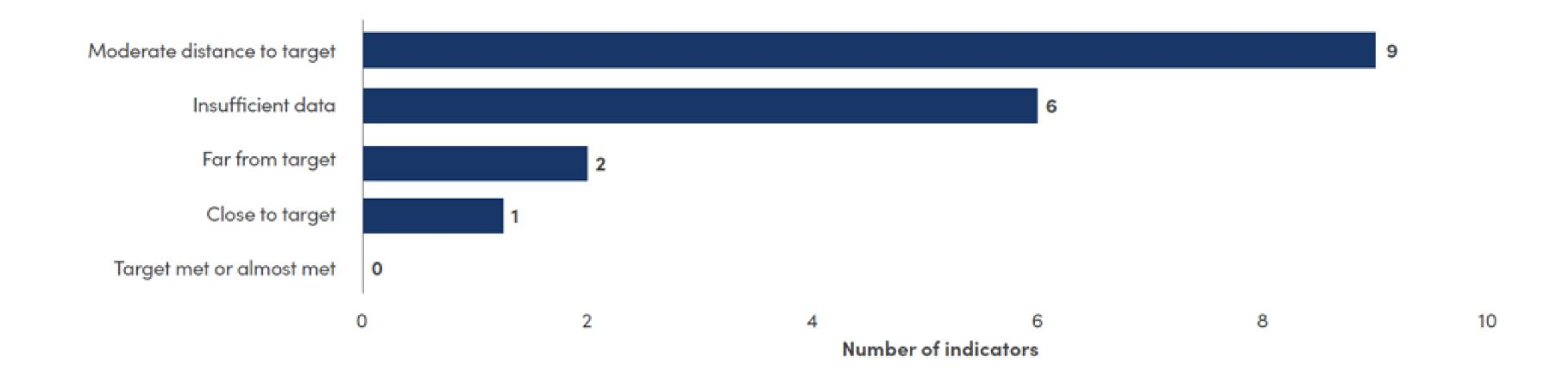
Report download page: https://tinyurl.com/uemsp62a



Must-do's on advocacy and use

SDG 5 TRACKER: Charting the Way Forward

Global assessment of current level of progress under Goal 5



Source: 2021 Gender Snapshot, (UN Women/UNSD)





Counted and Visible Toolkit: What's next?

1. Enhanced digital version

- Tutorials on generating 13 disaggregated genderspecific SDG indicators using STATA, R, and SPSS
 - Video
 - Technical guidebook

2. Full publication version

October 2021

3. Advocacy activities

- Regional training for Africa: October 2021
- Regional webinar for Europe and Central Asia and Asia and the Pacific: November 2021
- 4. Enhancements in the Training Curriculum on Gender **Statistics**

Stata

SELECT IF(V015 = 1).

/* keep only completed interviews

COMPUTE wt=D005 / 1000000.

COMPUTE stratum = v023.

WEIGHT by wt.

/* NOTE: all women in the dataset are ever-married

```
***Step 1: Import Data
   global data "D:\OneDrive - UN Women\Toolkit\Data" // data location
    use "$data/ TJIR71FL.dta", clear // file name
***Step 2: Limit dataset to the denominator of the indicator
                                                                                **** Step 1: Import Data
   keep if v012 > = 15 // we are interested in women aged 15 and over
                                                                                #####################Use required library packages
    keep if v015==1 // keep only completed interviews
   // NOTE: all women in the dataset are ever-married
                                                                                library(haven)
                                                                                 library(dplyr)
    replace d005 = d005/1000000 // the domestic violence has a different weights
                                                                                library(sjlabelled)
                                                                                library(questionr)
                                                                                library(pollster)
***Step 3: Compute the estimates of ever-partnered women and girls subjected
                                                                                 library(kableExtra
   any form by a current or former intimate partner
                                                                                library(knitr)
    ** Recode variables d111 (physical), d104 (emotional), and d108 (sexual)
                                                                                library(survey)
       replace vaw = 1 if (d111 == 1 | d104 == 1 | d108 == 1)
       replace vaw = . if (d111 == . & d104 == . & d108 == .)
                                                                                ###################Import DHS Dataset
                                                                                Tajikistan <- read dta("C:/Users/HP/OneDrive - UN Women/SDG gender indicators/DHS
    label define I 1 "Yes" 0 "No"
                                                                                    Downloads/TJ 2017 DHS 07222021 1046 156523/TJIR71DT/TJIR71FL.DTA")
       label val vaw I
                                                                                Taiikistan$d005 <- Taiikistan$d005/1000000
                                                                                Tajikistan$d005[is.na(Tajikistan$d005)] = 0
                                                    SPSS
    tabulate vaw [iw=d005]
                                                                                #View(Tajikistan)
                                                                                                                  denominator of the indicator
                           **** Step 1: Import Data
                                                                                                                  ng variables of interest
                               GET FILE='D:\OneDrive - UN Women\Toolkit\Data\TJIR71FL.SAV'
                                                                                                                  an, v015==1) #choosing the completed surveys only
                                                                                                                  an SDG5, v012>=15) # women aged 15+ years
                           **** Step 2: Limit dataset to the denominator of the indicator
                               SELECT IF(V012 >= 15).
                               /* we are interested in women aged 15 and over
```

**** Step 3: Compute the estimates of ever-partnered women and girls subjected to violence of any form by a current or former intimate partner

/* Recode variables d111 (physical), d104 (emotional), and d108 (sexual)

/* the domestic violence has a different weights than other variables

COMPUTE $\underline{vaw} = 0$. if (D111 = 1 | D104 = 1 | D108 = 1) vaw = 1. if (SYSMIS(D111) & SYSMIS(D104) & SYSMIS(D108)) vaw = \$SYSMIS.

Online version:

https://data.unwomen.org/resources/counted-andvisible-toolkit



THANK YOU

Jessamyn O. Encarnacion
Inter-Regional Advisor on Gender Statistics
Women Count Programme, Research and Data Section
jessamyn.encarnacion@unwomen.org

